

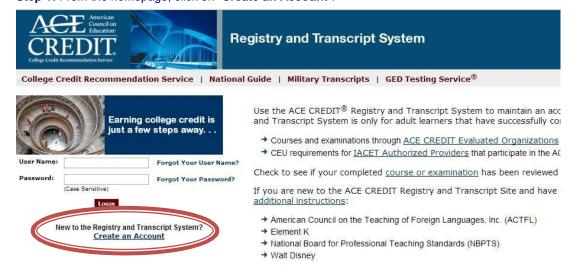
The American Council on Education's College Credit Recommendation Service (CREDIT) connects workplace learning with colleges and universities by helping adults gain access to academic credit for formal courses and examinations taken outside traditional degree programs.

Anyone who successfully completes training that has an ACE credit recommendation can join the ACE CREDIT Registry and Transcript Service and request an official transcript.

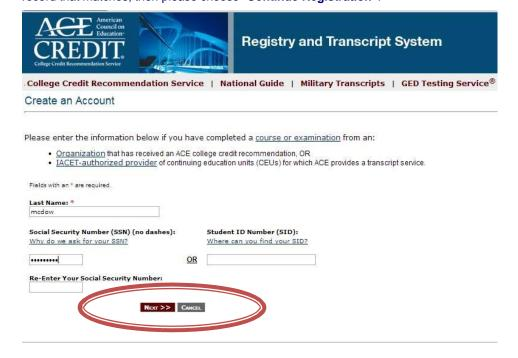
Create Your Account

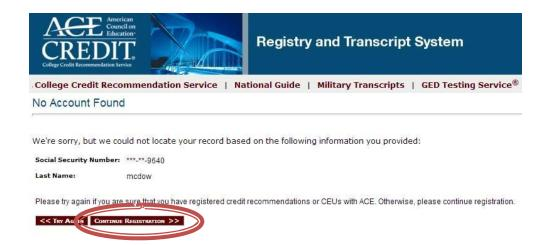
If you already have an account with the ACE CREDIT Registry and Transcript System, please log into your account and proceed to the section regarding submitting courses. If you are **new** to the ACE CREDIT Registry and Transcript System and to validate your account, visit the https://www.acenet.edu/transcripts and follow these steps:

Step 1: From the homepage, click on "Create an Account".



Step 2: On this page, insert your last name and your social security number. Click "**Next**". This will search our database to see if a record has already been established for you by another organization. If the system finds no record that matches, then please choose "**Continue Registration**".





Step 3: Fill in the required fields to create your account. Create a user name, password and security question. Read and accept the Terms of Use. Click "Complete Registration".



Please enter the information requested below as accurately and completely as possible.

	Reg	gistration	97	
			13	Fields with an * are required
Name:	Prefix: First Name: *	Middle Initial:	Last Name: *	Suffix
Birth Date: *	(mm/dd/yyy/)		111000	
Social Security Number:	***-**-9840			
Mailing Address				
Address (Line 1): *				
Address (Line 2):				
Address (Line 3):				
Country: *Select Country				
City: *	Zip/Postal Code: *			
Contact Information				
E-Mail Address: *				
Phone Numbers:	Home Phone Number:	Work Phone Number		
Login Information				
User Name: *	modows Note: User names must consist of between underscores ().	3 and 20 characters and must only	y contain letters (A-2	Z), numbers (0-9), dashes(-), and
Password: *	Note: Passwords must contain a minimum o numbers. Passwords are case-sensitive.	if 6 characters and a maximum of	20 characters, and n	nust only contain letters and
Confirm Password; *				
Security Question: *	Choose A Question			
Security Question Response:				
Security Question Response Confirmation: *				
Terms of Use				
I have read and agree to	the Terms of Use of the ACE CR	EDIT Registry and Transci	ript System. *	
Image Verification				
	40,000			
	Enter the characters as they are sh	nown in the above image: (Letters are not o	ase-sensitive)
	COMPLETE RECO	CANCEL		

Step 4: Your account has been created and you are now on your home page.

Submit Courses to Your Organization for Approval

Step 1: From your homepage, choose "Course Search".



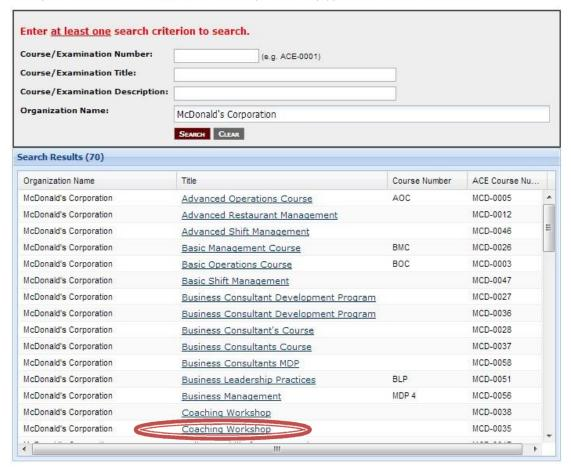
ACE CREDIT College and University Network

Taking your training to a higher level—a college degree—begins when you use the <u>ACE CRE</u> institutions that use ACE college credit recommendations for courses, apprenticeship progra

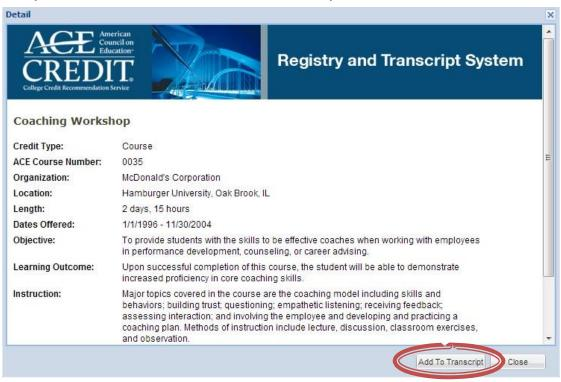
Step 2: Type in your search criteria in the provided fields to find your course.

Course Search - Results

To request a course or examination be added to your transcript, please use the search below.



Once you have located the course, choose, "Add to Transcript".



Proceed by entering your completion date and the location where you completed the course. Then click "Submit for Review". This will prompt a request to the registrar at your organization to review your course request and approve or deny it.

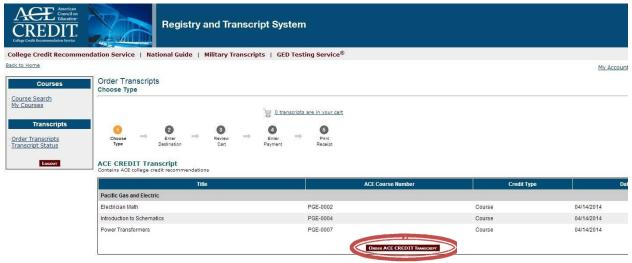


Step 3: The course(s) have been submitted to your organization. Once they have been approved by your organization, you will receive an email that the courses have been added to your transcript.

Order Your Transcript(s)

Select "Order Transcripts" from your home page and follow the steps to order your transcript.





You will be prompted to choose your transcript type (paper or electronic) as well as the destination that the transcript should be sent to. This site will allow you to pay the registration fee of \$20.00 which includes a complimentary transcript. You will be prompted to pay your registration fee when you order your complimentary transcript. Additional transcripts are \$15.00 each.

Resources

CEAI Resource Center

Resource Center hours M-F 8:45 AM – 4:45 PM ET

Toll Free 1-866-205-6267 or by email at credit@acenet.edu

College Credit Recommendation Service (CREDIT)

Learn about academic credit for courses taken outside traditional degree programs.

Military Evaluation Programs

Information and guidance provided on awarding credit for formal military courses.

National Guide Online

View the National Guide listing for credit recommendations and course descriptions for ACE reviewed training.

View the ACE CREDIT College and University Network

Participating higher education institutions in the ACE College and University Network to attract increasing numbers of adult learners.